

ISUZU MOTORS LIMITED ANNUAL REPORT 2002

Year ended March 31, 2002







PROFILE

Isuzu Motors Limited announced in May 2001 a medium-term business plan, the Isuzu V Plan. The company has been implementing every initiative in the plan to strengthen competitiveness and restore corporate value while fine-tuning the plan so as to expeditiously cope with a rapidly changing operating environment. Results to date have been impressive, as evidenced by our strong earnings rebound. The Isuzu Group remains committed to leveraging its own competitive advantages and alliance with General Motors to establish a global business network.

The Isuzu V Plan constitutes the first step toward the rebirth of Isuzu. It clarifies pressing issues that must be resolved and underscores Isuzu's commitment to becoming a corporation that can provide valued products enjoyed by customers worldwide.

* The V stands for victory and also represents a V-shaped turnaround in performance.

On the cover Photographs:

ELF KR: This light-duty truck was launched on the market in June 2002. It boasts a newly developed engine that complies with new exhaust emission regulations that come into force in 2003. (Domestic specifications)

New model pickup truck: This pickup truck, which we market in Thailand, recently underwent a complete model change. The new model, launched in May 2002, was developed with GM and is to be sold worldwide.

8GF1 Diesel: The 32-valve OHC engine is manufactured at DMAX, in the U.S.A. under the name of Duramax 6600 Diesel to power GM full-size pickups.

Contents

Financial Highlights	1
President's Message	2
Special Feature	
V Plan Advance	6
Environmental Activities	8
Officers	10
Financial Section	11
Corporate Directory	29
Corporate Data	30

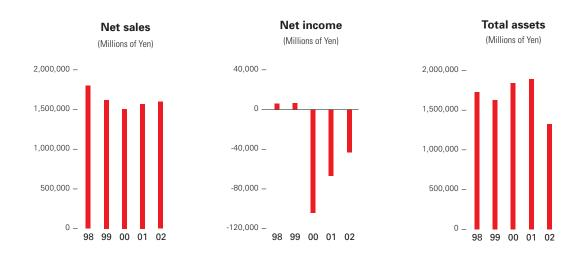
FORWARD-LOOKING STATEMENTS

This annual report contains forward-looking statements about Isuzu Motors Limited's plans, strategies, beliefs and performance that are not historical facts. These forward-looking statements are based on current expectations, estimates, forecasts and projections about the industries in which Isuzu Motors Limited operates, management's beliefs and assumptions made by management. As the expectations, estimates, forecasts and projections are subject to a number of risks, uncertainties and assumptions, they may cause actual results to differ materially from those projected. Isuzu Motors Limited, therefore, wishes to caution readers not to place.

FINANCIAL HIGHLIGHTS

		Millions of Yen		Thousands of U.S. Dollars
Years ended March 31	2002	2001	2000	2002
For the Year:				
Net sales	¥1,597,701	¥1,569,199	¥1,506,642	\$11,990,254
Net loss	(42,991)	(66,787)	(104,186)	(322,639)
At Year-End:				
Total assets	¥1,324,144	¥1,891,492	¥1,843,053	\$9,937,296
Shareholders' equity	61,084	94,108	169,338	458,416
		Yen		U.S. Dollars
Per Share:				
Net loss — primary	¥(33.68)	¥(52.76)	¥(82.48)	\$(0.25
Cash dividends	-	_	-	-

Note: U.S. dollar figures have been calculated at the rate of ¥133.25=U.S. \$1, the approximate rate of exchange on March 29, 2002.



PRESIDENT'S MESSAGE

In May 2001, we formulated the Isuzu V Plan, a new mid-term business plan, covering the three-year period through March 2004. The plan aims at far-reaching reforms of our business and corporate structure that will restore enterprise value and strengthen competitiveness. It also calls for a streamlined organization and resurgence of corporate value, which forms the basis of sound management. Isuzu will leverage its own competitive advantages and alliance with General Motors to establish a global business network.



Yoshinori Ida President and Representative Director

ISUZU V PLAN ↑ The Isuzu Group moved into the black in the fiscal year ended March 2002 after two consecutive years of consolidated operating losses. This is confirmation of the progress we have made under the Isuzu V Plan and that it is starting to yield tangible results. The original plan envisioned a minimum consolidated operating income of ¥60,000 million on consolidated net sales of ¥1.52 trillion in the fiscal year ending March 2004. The goal for consolidated net income was ¥30,000 million. However, factors such as the recent sudden drop in North American sales forced us in November 2001 to review

the plan's consolidated net sales target, which has now been scaled down somewhat to ¥1.33 trillion.

PROGRESS OF MID-TERM BUSINESS PLAN ▶ The focus in the first year of the plan was on energetically addressing the principal issues it identified while at the same time carrying out fine-tuning to expeditiously cope with dramatic changes in the operating environment, all for the purpose of achieving recognizable results. However, increased outlays for North American sales operations, the prolonged market slump in Japan and an intensifying competitive situation, all had a negative impact on earnings. Consequently, first year earnings fell short of target. Despite the shortfall, Isuzu aggressively implemented every initiative and we were able to lay a solid foundation for reforming the business and corporate structure, to increase revenue in the power-train business, and to develop a new model of a pick-up truck for urban deliveries, all while steadily expanding our collaboration with GM. I am confident that we are now in a position to achieve improved earnings in the years ahead.

As I said earlier, one of the primary goals of the Isuzu V Plan is to recover corporate value. To this end, Isuzu is making concerted efforts to reform its cost structure in Japan through an eight-step action plan.

(1) Consolidating Domestic Production Infrastructure

The first step focuses on consolidating domestic production infrastructure at three facilities. Optimal allocation of resources is expected to raise capacity utilization rates from the current 50% level to more than 90%. In terms of specifics, we will transfer heavy-duty truck production from the Kawasaki Plant to the Fujisawa Plant. Engine production will be transferred to the Tochigi Plant. This consolidation process is proceeding as planned.

- (2) Reducing Group-Wide Workforce Our second task is to reduce the Group-wide headcount by 13,000 by March 2004. As of March 31, 2002, the total workforce had come down by 5,500.
- (3) Reducing Materials Costs ▶ Isuzu was working to cut materials costs even before we launched the Isuzu V Plan. We are reducing these costs through reviews of parts specifications and the use of standardized, common parts on a worldwide scale. The company will draw on the know-how and database of General Motors' Worldwide Purchasing (WWP) system with the aim of lowering costs by 20% over 3 years. As of March 31, 2002, we had already lowered materials costs by 13% as compared to October 2000.
- (4) Reduce Total Consolidated Assets (Excluding the Finance Segment) ▶ By March 2004, we will reduce total consolidated assets by approximately ¥350 billion, to ¥1,110 billion to enhance the efficiency of capital utilization. To accomplish this objective, the company will reduce interest-bearing debt by approximately ¥250 billion to ¥510 billion. As of March 2002, total assets had

been reduced by ¥210 billion and interest-bearing debt was brought down by ¥70 billion, compared to the time the Isuzu V Plan was launched.

- (5) Reinforce Earnings Power of Domestic Dealers 1 suzu's 41 dealers will be consolidated into roughly 25 dealerships and the existing 400 service outlets will be combined into 320. The goal is to reinforce the earnings power of domestic dealers, making all dealers profitable by the fiscal year ending March 31, 2004. As of the end of March 2002, we had reduced the dealer network by 1 to 40 and reduced the number of service outlets by 20 to 380.
- (6) Realign Isuzu Group Companies ↑ The core task here is to review all of our Group-wide businesses. Isuzu will rationalize and realign non-core businesses to optimize operating efficiency. Following review and consolidation of operations, the number of Group affiliates, formerly 109, will be reduced by 40% by March 31, 2004. As of March 31, 2002, we had reduced Group affiliates to 83.
- (7) Review the SUV Business in Japan ▶ Isuzu will review its SUV business in Japan, reciprocally use marketing resources with GM and transform Isuzu sales outlets into GM AutoWorld outlets. As of March 31, 2002, 24 Isuzu sales outlets had been converted into GM AutoWorld outlets.

(8) Engineering Efficiency Improvement | Isuzu will bolster the efficiency of development programs and systems by integrating its seven current platforms into three "core platforms." This will be achieved alongside the introduction of new models.

At the end of the first half of the fiscal year under review, Isuzu devised the Isuzu V Plan Advance, as a means of front-loading execution of key measures, with a focus on North American operations. This approach recognized the criticality of the immediate restoration of North American business to Isuzu Group's reconstruction. In line with this move, Isuzu will define its business domains and review the North American operating structure and reduce structural costs. The Isuzu V Plan Advance has been incorporated into the original Isuzu V Plan. The operating structure reforms planned for the current fiscal year have been largely completed.

RESULTS FOR THE YEAR ENDED MARCH 31, 2002 ♦ Consolidated net sales for the year ended March 31, 2002 increased 1.8% year on year to ¥1,597,701 million, as growing sales of engine components more than offset the lower vehicle sales volume.

The company reported operating income of ¥15,134 million, reversing an operating loss of ¥27,316 million in the previous fiscal year. This dramatic improvement was partly due to reductions in materials and operating costs, and a weaker yen. The net loss narrowed by ¥23,795 million to around ¥42,991 million. Principal factors affecting

the bottom line were an ¥18,609 million gain on sales of property, plant and equipment and investment securities, a ¥9,452 million unrealized holding loss on securities and a ¥14,475 million expense for early retirement incentive packages. As a result, the cumulative deficit carried forward was ¥213,562 million.

Consolidated shareholders' equity declined by ¥33,024 million to ¥61,084 million. As a result, the shareholders' equity ratio decreased from 5.0% to 4.6%. Meanwhile, total assets stood at ¥1,324,144 million as of March 31, 2002, a reduction of ¥567,347 million compared to the previous fiscal year-end.

Domestic sales volume declined 17.7% compared to the previous fiscal year to 64,139 units while overseas sales volume decreased 11.8% to 244,298 units. As a result, total sales volume was 308,437 units, a drop of 13.1% against the previous fiscal year. In other product areas, sales of automotive components for overseas production declined by 37.5% to ¥46,741 million. Engine component sales, however, surged 39.6% to ¥225,582 million, owing to higher production at Isuzu's engine plant in Poland (ISPOL) and to the start of mass production at a joint venture (DMAX) between Isuzu and GM.

With regret, Isuzu suspended dividend payments, as we did last year, due to weak earnings.

OUTLOOK FOR THE YEAR ENDING MARCH 31, 2003

While the Japanese economy has started showing signs of bottoming out, it must overcome several hurdles,

including the bleak employment situation, weak household income and uncertainties over corporate earnings, if it is to stage a complete recovery.

In the automotive industry, despite some bright spots, the operating environment remains extremely difficult, since improvement in domestic truck demand is late in coming and domestic and overseas competition is becoming fiercer.

Despite the challenging environment, we will aim for flawless execution of the Isuzu V Plan, make concerted efforts to increase sales and work toward building a well-balanced earnings structure as defined in the Vehicle Line Executive (VLE) system launched in June 2002. We will do so while leveraging the strengths of the Isuzu Group and cooperating with GM.

On April 30, 2002, we abolished the retirement incentive package provision in the employees' retirement benefit regulations. This will reduce retirement benefit expenses by roughly ¥8,000 million in the fiscal year ending March 31, 2003, compared to the current consolidated fiscal year. Moreover, the Ministry of Health, Labour and Welfare approved the company's request for the return of the portion of the pension fund assets managed on behalf of the Isuzu Motors Welfare Pension Fund on July 1, 2002. These pension fund assets are to be returned around the fall of 2003. This will translate into a one-time extraordinary profit of about ¥10,000 million in the fiscal year ending March 2003.

Following the approval of the 100th ordinary annual general meeting of shareholders in June, the company introduced an executive officer system as a part of actions to strengthen management. The new system will optimize decision-making by bolstering the oversight functions of the Board of Directors and also enhance operating efficiency by transferring executive authority to the operational level.

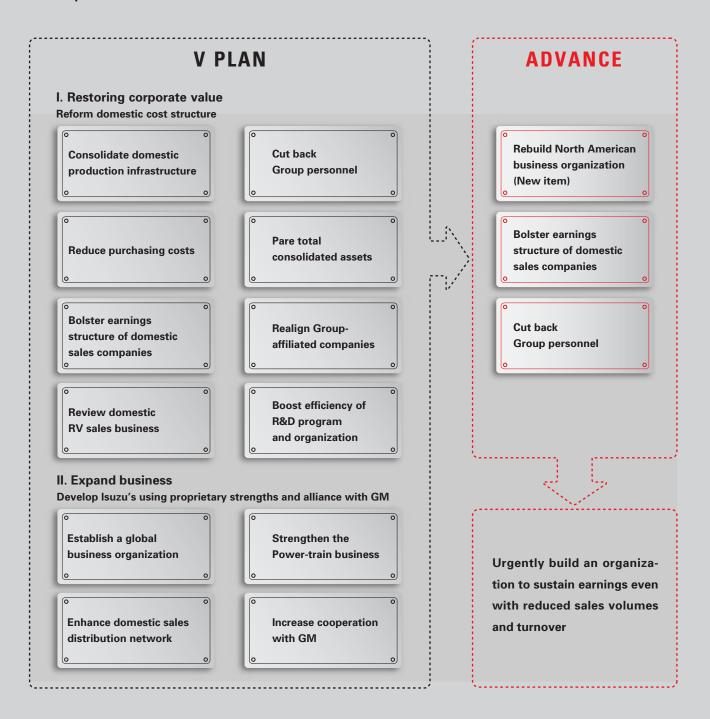
Yoshinori Ida

President and Representative Director

Godini Isla

V PLAN ADVANCE

In May 2001, Isuzu formulated its mid-term business plan, the Isuzu V Plan. Subsequently, Isuzu drew up the V Plan Advance to enable the company to respond rapidly to the drastic changes occurring in its operating environment. At the same time, we have been working to enhance the company's competitiveness and restore corporate value. As a result of the plan's initiatives, Isuzu's business results have seen a steady recovery, underpinned by solid improvements in the company's corporate structure.



BREAKDOWN

[THE V PLAN]

Isuzu formulated its mid-term business plan, the Isuzu V Plan, to radically reform its business organization and corporate structure, restore corporate value and bolster competitiveness.

I. Restoring corporate value

Due to an over-emphasis on domestic operations, Isuzu's production levels, sales infrastructure and personnel have grown to unsustainable levels. Consequently, we will streamline all three elements components to appropriate levels. We will also cut costs and pare back assets to create a corporate structure that has no wasteful elements anywhere in the Group.

Cut back Group personnel: ♦ In the coming 3 years, we will reduce Group personnel from the current total of 38,000 employees to around 28,000.

Reduce purchasing costs:
Our target is to reduce the cost of materials purchasing by 20% over the next 3 years.

Pare total consolidated assets:

We will sell assets and shares to increase funds and improve cash flows.

Bolster earnings structure of

domestic sales companies:

We will accelerate the ongoing consolidation of commercial vehicle sales companies.

Our ultimate goal is to make all outlets profitable in their own right.

[THE V PLAN ADVANCE]

We reviewed the progress made with the Isuzu V Plan during the fiscal year ended March 31, 2002. In the first half of this fiscal year most of the plan's initiatives were implemented on schedule. Later in the year, however, a drastic fall in sales occurred in the U.S. and the entire Group's business performance deteriorated.

The severe operating environment made us decide to urgently rebuild our North American business and accelerate two of the Isuzu V Plan's eight initiatives, these three items forming a new plan, the V Plan Advance. As soon as possible, we will review our U.S. organization, improve the earnings structure of our domestic sales companies and reduce our Group personnel levels. We aim to sustain steady earnings, even with reduced sales.

Realign Group-affiliated companies: We will review how Group business is developing, and rationalize and streamline non-core businesses to build an efficient business organization.

Boost efficiency of R&D program and organization:

We will focus on core platforms and use spin-off technology to rigorously pursue an efficient development program.

II. Expand business

We will rebuild our global business structure by strengthening cooperation with GM in our capacity as the center of expertise for the GM Group's diesel engine and commercial vehicle business and by allocating resources in the best manner.

Establish a global business organization: We will establish a global network focused on four key markets—Japan, ASEAN, China and America—enabling us to efficiently develop, purchase, manufacture and sell products. On a business level, we will position medium and small CVs and pick-up trucks as "global strategic vehicles," to develop a new global concept vehicle.

Enhance domestic sales distribution network:

We will bolster peripheral businesses and integrate business lineups, in addition to selling new vehicles.

Rebuild North American business organization: We will examine our North American business domains and business systems in order to curb fixed structural costs.

Bolster earnings structure of

domestic sales companies: We will clarify the various business priorities arising from the realignment of our sales companies, and give maximum priority to initiatives which are directly connected with improving earnings.

Cut back Group personnel: We will reduce personnel in the entire Group, aiming at a final target for the workforce of around 24,700.

ENVIRONMENTAL ACTIVITIES

Policies in Coping with the Global Environment

- 1. Throughout the life of vehicle from production to usage and disposal, we will cope with the conservation of environment with positive stance.
- In order to leave beautiful earth to our descendants, not only through business activities but also as citizens of the earth, we will cope with environmental conservation activities of locality and society with positive stance.

ENVIRONMENTAL PROTECTION ORGANIZATION

Isuzu considers environmental protection to be a management issue of the highest importance. The chart below depicts how the company's internal framework for environmental protection is structured. The Global Environment Committee promotes corporate environmental efforts and reports initiatives and achievements from the past fiscal year through the Isuzu Environmental Report, which is published annually. This report can be viewed on the company's Website,

(http://www.isuzu.co.jp/company/eco/2001_en/)

Global Environment
Committee

Recycling Committee

Plant Environment Committee

Administration Committee



Isuzu recorded two significant achievements in environmental protection in fiscal 2002. First, the Product Development Environment Committee was awarded ISO 14001 certification for its product development process, thus putting in place a system in tune with environmental protection requirements. Second, the Plant Environment Committee successfully achieved its goal of Zero Emissions.

PRODUCT DEVELOPMENT ENVIRONMENT COMMITTEE |

Isuzu has state-of-the-art diesel engine technology and manufacturing plants in Europe, the U.S., Japan and elsewhere in Asia. Testifying to this is that Isuzu's Duramax 6600 (DMAX diesel engine) placed in the U.S. Ward's 10 Best Engines award for the second consecutive year in 2002. Although diesel engines are well regarded in Europe, they have a poor image in Japan. However, diesel engines have considerable potential for contributing to environmental protection. With superior fuel consumption (100km on 3 liters) and technological advances, the image of diesel engines will no doubt improve



dramatically. As one of the world's leading producers of diesel engines, Isuzu is committed to marshalling all its technological resources to develop even cleaner diesel engines that significantly lower environmental loads.

ISO 14001 CERTIFICATION ↑ The Global Environment Committee in 1999 decided to work toward putting systems in place for obtaining ISO 14001 certification for product development processes. In order to provide powerful support for the development of environmentally friendly products, the development division started work on building an environmental management system with the participation of all the development divisions and Isuzu Advanced Engineering Center, Ltd. The result was ISO 14001 certification on June 30, 2001. This certification recognizes that Isuzu has created an integrated environmental protection system covering all stages from product

development through production.

All four of the company's domestic plants are also ISO 14001 certified. Overseas, Subaru-Isuzu Automotive Inc. (SIA) in the U.S., Isuzu Motors Polska Sp. zo. o. (ISPOL) in Poland, Isuzu Engine Manufacturing Co., (Thailand) Ltd. (IEMT) and Isuzu Motors Co., (Thailand) Ltd. (IMCT) in Thailand, and Isuzu Motors Germany GmbH (IMG) in Germany are similarly certified. DMAX, Ltd. in the U.S. is now preparing for certification. All our five main overseas manufacturing plants will be ISO 14001 certified when DMAX obtains the certification.

PLANT ENVIRONMENT COMMITTEE

ZERO EMISSION GOAL ACHIEVED ▶ Isuzu in fiscal 2002 reduced industrial waste by 97.6% against fiscal 1996 levels, exceeding its Zero Emissions goal. "Zero Emissions" means "A reduction of end waste amount to 95% of the fiscal 1996 level (excluding incineration ash)."

Following up on this achievement, we plan to further reduce industrial waste in fiscal 2004. The goal is to slash industrial waste at each plant to less than one ton per month by the end of fiscal 2004.



Isuzu has developed a CNG (compressed natural gas) vehicle for use as a non-step large route bus. The vehicle boasts extremely low levels of harmful exhaust emissions. Some models also employ an oxygen catalytic converter to reduce levels of particulate matter. These innovations mean the vehicle has an exceptionally low impact on the environment. (Domestic model)

OFFICERS

DIRECTORS

(All Directors concurrently act as Executive Officers)

EXECUTIVE OFFICERS

Goro Miyazaki

President & Representative Director Yoshinori Ida **Senior Executive Officers**

Ryuuichi Ohgi Executive Vice Presidents & Directors Kozo Sakaino Minoru Matsushima Randall J. Schwarz

Managing Director Tadaomi Takayama **Executive Officers**

Yoshitomo Utaka Yoshito Mochizuki Yasushi Mase **Executive Directors**

Hiromasa Tsutsui Kouji Yamaguchi Hiroshi Suzuki **Directors** Jun Utsumi

> Brian P. MacDonald Kazuhiro Sonoda Susumu Hosoi Hiroo Majima Yoshio Kinouchi Takashi Urata Yoshihiro Tadaki Tadaharu Matsuo

> > Fujio Anzai

CORPORATE AUDITORS (As of June 27, 2002)

Standing Corporate Auditors Michio Kamiya

Corporate Auditors Yasuharu Nagashima

Tadashi Inui

Hiromu Inada

FINANCIAL SECTION

Contents

Five-Year Summary	12
Financial Review	13
Consolidated Balance Sheets	16
Consolidated Statements of Operations	18
Consolidated Statements of Shareholders' Equity	19
Consolidated Statements of Cash Flows	20
Notes to Consolidated Financial Statements	21
Report of Certified Public Accountants	28

Five-Year Summary

Years ended March 31

Consolidated Five-Year Sur	nmary					Thousands of
			Millions of Yen			U.S. Dollars
	2002	2001	2000	1999	1998	2002
For the Year:						
Net sales	¥1,597,701	¥1,569,199	¥1,506,642	¥1,619,101	¥1,799,604	\$11,990,254
Cost of sales	1,355,190	1,343,166	1,297,291	1,321,173	1,477,742	10,170,287
Gross profit	242,510	226,032	209,350	297,928	321,861	1,819,967
Selling, general and administrative						
expenses	227,376	253,349	260,147	288,747	310,159	1,706,388
Operating income (Loss) Income (Loss) before	15,134	(27,316)	(50,797)	9,180	11,702	113,579
special items	(1,984)	(47,435)	(68,047)	(5,784)	1,496	(14,896
income taxes	(28,506)	(73,300)	(150,937)	16,111	17,763	(213,935)
Net income (Loss)	(42,991)	(66,787)	(104,186)	6,235	6,039	(322,639)
At Year-End:						
Total assets	¥1,324,144	¥1,891,492	¥1,843,053	¥1,627,302	¥1,730,857	\$ 9,937,296
Shareholders' equity	61,084	94,108	169,338	177,771	122,215	458,416
Non-Consolidated Five-Yea	r Summary		Millions of Yen			Thousands of U.S. Dollars
	2002	2001	2000	1999	1998	2002
For the Year:						
Net sales	¥761,904	¥ 829,890	¥ 836,123	¥934,865	¥1,128,068	\$5,717,860
Cost of sales	655,719	726,601	764,570	820,108	973,527	4,920,974
Gross profit Selling, general and administrative	106,185	103,289	71,553	114,756	154,540	796,886
expenses	98,098	107,002	118,139	109,680	134,657	736,200
Operating income (Loss)	8,086	(3,712)	(46,586)	5,076	19,883	60,685
Income (Loss) before			/ -			
special items	2,123	(10,578)	(55,412)	1,874	15,428	15,938
Income (Loss) before	14=	/00 10E:	(470.000)	/ · ===:	00.000	
income taxes	(45,898)	(66,105)	(172,957)	(4,536)	20,692	(344,454
Net income (Loss)	(56,224)	(57,938)	(103,861)	(4,566)	10,092	(421,945
At Year-End:						
Total assets	¥876,680	¥1,032,614	¥1,117,373	¥907,474	¥ 964,655	\$6,579,217
Shareholders' equity	159,062	217,788	273,012	271,320	226,023	1,193,716

Note: U.S dollar amounts are translated from yen, for convenience only, at the rate of ¥133.25=US\$1, the approximate exchange rate prevailing on the Tokyo Foreign Exchange Market on March 29, 2002.

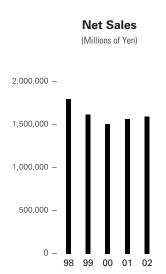
Financial Review


Financial Targets

Under the Isuzu V Plan, the company's medium-term management plan that runs through March 2004, Isuzu is targeting an approximate ¥350 billion reduction in total consolidated assets to ¥1,110 billion, and a decrease of roughly ¥240 billion in interest-bearing debt to ¥510 billion, excluding the finance segment. As of March 31, 2002, total consolidated assets had fallen ¥210 billion to ¥1,250 billion, with interest-bearing debt standing at ¥680 billion, a reduction of ¥70 billion. In addition, Isuzu is pushing forward with plans to improve its cash flows.

Income Analysis

In fiscal 2002, the year ended March 31, 2002, consolidated net sales increased 1.8% year on year to ¥1,597,701 million on strong demand for engines components, which offset lower unit sales. The cost of sales rose 0.9% to ¥1,355,190 million in line with the increase in net sales. However, the cost of sales ratio improved thanks to rationalization and cost-saving initiatives. Despite the increase in net sales, selling, general and administrative expenses fell 10.3% to ¥227,376 million due mainly to cutbacks in the workforce and costs. As a result, the company reported operating income of ¥15,134 million, a significant reversal from the previous year's ¥27,316 million operating loss. Other expenses decreased to ¥17,120 million from the ¥20,120 million recorded in fiscal 2001. In special losses, the absence of the restructuring charges recorded in the previous fiscal year and the booking of special retirement benefits relating to a voluntary early retirement plan meant that this item was largely unchanged. Special gains were ¥907 million less than the previous year, despite gains on the sale of investment securities, because there was no transitional gain for employees' retirement benefits recorded in the previous year. As a result, net special losses amounted to ¥26,522 million. Loss before income taxes decreased from ¥73,300 million to ¥28,506 million. Net loss was ¥42,991 million, compared with a loss of ¥66,787 million in the previous fiscal year.





Segment Information

By Type of Business

Despite falling demand for commercial vehicles amid a sluggish Japanese economy and lower combined domestic and export unit sales resulting from intense competition in the U.S., sales to third parties in the automotive segment increased by 3.9% to ¥1,518,134 million. The increase reflected the strong performance in engines and automotive components. The segment posted operating income of ¥7,156 million, reversing a prior-year operating loss of ¥29,899 million.

Finance segment sales to third parties fell by 38.3% to ¥59,886 million following the sale of 80% of the common stock of Isuzu Group truck leasing company IFCO Inc., and the sell-off of lease receivables by a U.S.-based finance subsidiary. On the other hand, operating income surged to ¥6,097 million from ¥2,177 million in fiscal 2001.

Miscellaneous sales to third parties jumped 79.1% to ¥19,680 million year on year. Operating income climbed to ¥1,600 million from the previous year's ¥825 million.

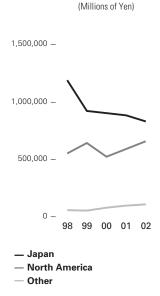
By Geographical Area

Sales to third parties in Japan decreased 6.0% to ¥830,639 million due to soft demand for commercial vehicles in a sluggish economy. Operating income on the other hand rebounded to ¥14,008 million from an operating loss of ¥7,914 million in the previous fiscal year. This result reflects efforts to restructure sales companies and other rationalization measures.

Boosted by sales of diesel engines at a manufacturing joint-venture with General Motors, sales to third parties in North America climbed 12.0% to ¥658,713 million. While the operating loss narrowed from ¥16,265 million in fiscal 2001 to ¥7,129 million, the company's results were affected by fierce competition from industry rivals.

Sales to third parties in regions categorized under "Other," which includes Singapore, Australia, China, Poland, the Philippines and Thailand, rose 11.7% to ¥108,349 million, mainly as a result of an increase in diesel engine production at the ISPOL plant in Poland. Isuzu recorded operating income of ¥3,477 million in this region, a turnaround from the previous year's operating loss of ¥1,090 million.

Total Sales by Geographical Segment



Financial Position

Total consolidated assets as of March 31, 2002 stood at ¥1,324,144 million, a decrease of ¥567,347 million from a year earlier. This reduction reflects the streamlining of inventories, efforts to accelerate recovery of trade receivables and the sale of property, plant and equipment. Total current assets declined by ¥262,757 million to ¥548,941 million, reflecting a drop in the balance of cash and cash equivalents, notes and accounts receivable and inventories. Property, plant and equipment fell by ¥219,963 million to ¥551,179 million and investments and advances declined by ¥82,312 million. As a result, fixed assets were ¥775,202 million, ¥304,590 million lower than a year ago.

Notes and accounts payable fell ¥65,246 million from a year earlier. Bank loans and commercial paper also decreased ¥99,128 million and ¥50,000 million, respectively. Consequently, total current liabilities dropped by ¥305,739 million to ¥872,141 million. Long-term liabilities were ¥387,236 million, a decline of ¥227,707 million. This was attributable to the redemption of bonds and the repayment of loans as the company took steps to reduce interest-bearing debt. As of March 31, 2002, interest-bearing debt was ¥738,734 million, down ¥329,474 million from a year ago.

Consolidated shareholders' equity fell by ¥33,024 million to ¥61,084 million. This reflected an increase in the accumulated deficit due to the net loss recorded for the year. The equity ratio thus declined from 5.0% to 4.6%.

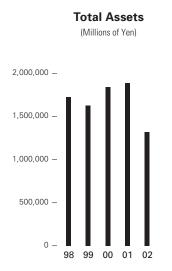
Cash Flows

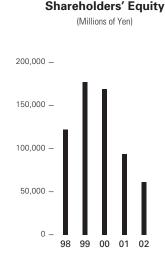
Net cash provided by operating activities increased by ¥24,184 million to ¥55,179 million due to the improvement in the company's net loss, the collection of trade receivables and the reduction of inventories.

Investing activities provided net cash of ¥6,283 million, a turnaround of ¥114,068 million from the previous fiscal year. This mainly reflected the reduction in payments for leased property, and proceeds from sales of property, plant and equipment.

Net cash used in financing activities was ¥123,530 million, compared with ¥52,788 million in net cash provided in fiscal 2001. Cash was mainly used for repayment of debt and commercial paper and the redemption of bonds.

As a result of the above, cash and cash equivalents as of March 31, 2002 stood at ¥72,284 million, down ¥65,079 million from a year ago.





Consolidated Balance Sheets

As of March 31, 2002, 2001 and 2000

	Millions of Yen		Thousands of U.S. Dollars
2002	2001	2000	2002
¥ 79,121	¥ 109,760	¥ 99,876	\$ 593,784
-	_	121,458	-
220,696	352,459	347,156	1,656,260
(5,292)	(7,696)	(8,098)	(39,714)
156,305	202,038	206,818	1,173,023
12,329	16,159	14,916	92,529
85,780	138,978	92,419	643,755
548,941	811,698	874,548	4,119,638
28,304 37,893 34,894 42,873 88,255 (15,117) 217,103	22,892 63,362 20,469 68,944 134,372 (10,626) 299,415	36,685 7,533 21,566 58,813 54,053 (11,303)	212,414 284,378 261,871 321,750 662,328 (113,450) 1,629,292
281,163 247,188 623,135 9,236 (609,543) 551,179	322,290 265,951 913,966 14,304 (745,369) 771,142	316,400 267,312 876,125 28,278 (715,276) 772,841	2,110,042 1,855,069 4,676,441 69,316 (4,574,439) 4,136,430
6 920	9 235	9 172	51,935
0,320	3,233	19,142	31,333
_	_	19 147	_
	¥ 79,121 - 220,696 (5,292) 156,305 12,329 85,780 548,941 28,304 37,893 34,894 42,873 88,255 (15,117) 217,103 281,163 247,188 623,135 9,236 (609,543)	2002 2001 ¥ 79,121 ¥ 109,760	2002 2001 2000 # 79,121 ¥ 109,760 ¥ 99,876 - - 121,458 220,696 352,459 347,156 (5,292) (7,696) (8,098) 156,305 202,038 206,818 12,329 16,159 14,916 85,780 138,978 92,419 548,941 811,698 874,548 28,304 22,892 36,685 37,893 63,362 7,533 34,894 20,469 21,566 42,873 68,944 58,813 88,255 134,372 54,053 (15,117) (10,626) (11,303) 217,103 299,415 167,348 281,163 322,290 316,400 247,188 265,951 267,312 623,135 913,966 876,125 9,236 14,304 28,278 (609,543) (745,369) (715,276) 551,179 771,142 772,841

See accompanying notes to consolidated financial statements.

		Millions of Yen		Thousands of U.S. Dollars
Liabilities and Shareholders' Equity	2002	2001	2000	2002
Current Liabilities:				
Bank loans	¥ 472,957	¥ 572,085	¥ 493,745	\$ 3,549,397
Current portion of bonds	52,000	31,739	30,000	390,243
Commercial paper	_	50,000	15,000	_
Notes and accounts payable	237,298	302,544	320,515	1,780,848
Accrued expenses	60,656	86,697	77,493	455,210
Accrued income taxes (Note 6)	1,217	3,694	1,292	9,138
Deposits received	24,654	37,718	28,905	185,021
Deferred tax current liabilities (Note 6)	5	44	69	38
Other current liabilities	23,351	93,356	45,844	175,250
Total Current Liabilities	872,141	1,177,880	1,012,867	6,545,149
Long-Term Debt (Note 4)	213,777	414,384	444,543	1,604,337
Accrued Retirement and				
Severance Benefits (Note 5)	98,562	105,385	115,547	739,682
Deferred Tax Liabilities (Note 6)	4,557	13,889	6,592	34,201
Deferred Tax Liabilities Related to				
Land Revaluation (Note 8)	56,460	68,116	68,024	423,719
Other Long-Term Liabilities	13,880	13,171	17,534	104,175
Minority Interest	3,679	4,555	8,605	27,614
Contingent Liabilities (Note 9)				
Shareholders' Equity: Common stock (Note 7) Authorized: 3,000,000,000 shares				
Issued 2002 and 2001: 1,277,453,911 shares		00.000	00.040	
2000: 1,263,246,218 shares	90,329	90,329	89,619	677,897
Capital surplus (Note 7)	101,741	101,741	99,212	763,537
Variance of land revaluation (Note 8)	91,287	104,932	102,292	685,080
Unrealized holding loss on securities	(213,562)	(188,891)	(121,785)	(1,602,718)
Foreign currency translation adjustments	(2,213) (6,474)	(13,239)	_	(16,609) (48,605)
Treasury stock	(0,474)	(13,233)		(40,003)
Less: treasury stock, at cost	(22)	(764)	(0)	(166)
Total Shareholders' Equity	61,084	94,108	169,338	458,416
Гotal Liabilities, Minority Interests				
and Shareholders' Equity	¥1,324,144	¥1,891,492	¥1,843,053	\$ 9,937,296

See accompanying notes to consolidated financial statements.

Consolidated Statements of Operations For the years ended March 31, 2002, 2001 and 2000

		Millions of Yen		Thousands of U.S. Dollars
	2002	2001	2000	2002
Net Sales	¥1,597,701	¥1,569,199	¥1,506,642	\$11,990,254
Cost of Sales	1,355,190	1,343,166	1,297,291	10,170,287
Gross Profit	242,510	226,032	209,350	1,819,967
Selling, General and Administrative				
Expenses (Notes 6, 11)	227,376	253,349	260,147	1,706,388
Operating Income (Loss)	15,134	(27,316)	(50,797)	113,579
Other Income (Expenses):				
Interest and dividend income	4,145	5,318	4,902	31,114
Gain on sales of marketable securities	_	_	4,371	_
Interest expense	(21,848)	(23,522)	(21,924)	(163,964)
Equity in earnings of unconsolidated				
subsidiaries and affiliates	(2,211)	(1,149)	(900)	(16,598)
Others, net	2,794	(766)	(3,699)	20,973
Loss before Special Items	(1,984)	(47,435)	(68,047)	(14,896)
Special Items:				
Gain on sales or disposal of property,				
plant and equipment, net	5,526	5,306	27,097	41,472
Gain on sales of investments	7,878	1,017	1,192	59,129
Loss on revaluation of investments	(15,209)	(17,006)	(7,333)	(114,143)
Retirement reserve provision of past years	_	_	(93,526)	_
Severance benefits of early retirement plan	(14,475)	_	_	(108,636)
Others, net	(10,241)	(15,181)	(10,320)	(76,861)
Loss before Income Taxes				
and Minority Interests	(28,506)	(73,300)	(150,937)	(213,935)
Income Taxes (Note 6)				
Current	5,616	4,149	1,876	42,152
Deferred	9,532	(5,197)	(47,640)	71,541
Minority Interests in Income of				
Consolidated Subsidiaries	664	5,466	987	(4,989)
Net Loss	¥ (42,991)	¥ (66,787)	¥ (104,186)	\$ (322,639)
		Yen		U.S. Dollars
Net Loss per Share	¥(33.68)	¥(52.76)	¥(82.48)	\$(0.25)

See accompanying notes to consolidated financial statements.

Consolidated Statements of Shareholders' Equity For the years ended March 31, 2002, 2001, 2000 and 1999

		Million	s of Yen		Thousands of U.S. Dollars
	2002	2001	2000	1999	2002
Common Stock:					
Balance at beginning of the year	¥ 90,329	¥ 89,619	¥ 89,619	¥ 63,346	\$ 677,897
Add:					
Capital increase	-	710	-	26,272	_
Balance at end of the year	¥ 90,329	¥ 90,329	¥ 89,619	¥ 89,619	\$ 677,897
Capital Surplus:					
Balance at beginning of the year Add:	¥ 101,741	¥ 99,212	¥ 99,212	¥ 72,939	\$ 763,537
Capital increase	-	2,528	_	26,272	-
Balance at end of the year	¥ 101,741	¥ 101,741	¥ 99,212	¥ 99,212	\$ 763,537
Legal Reserve:					
Balance at beginning of the year Deduct:	¥ –	¥ –	¥ –	¥ 9,207	\$ -
Transfer to retained earnings	-	-	_	(9,207)	_
Balance at end of the year	¥ –	¥ –	¥ –	¥ –	\$ -
Variance of Land Revaluation					
Balance at beginning of the year Add:	¥ 104,932	¥ 102,292	¥ –	¥ –	\$ 787,485
Land revaluation	3,841	2,501	102,292	-	28,827
Reversal of land revaluation Deduct:	-	138	-	-	-
Transfer to retained earnings	(17,486)	_	_	-	(131,232)
Balance at end of the year	¥ 91,287	¥ 104,932	¥ 102,292	¥ –	\$ 685,080
Accumulated Deficit:					
Balance at beginning of the year	¥(188,891)	¥(121,785)	¥ (11,058)	¥(23,277)	\$(1,417,571)
Add:					
Net income	-	_	_	6,235	-
Transfer from legal reserve	-	_	_	9,207	-
Transfer from variance of					
land revaluation	17,486	(138)	-	_	131,232
Other	2,583	577	2,555	1,304	19,387
Deduct:	(40.004)	/ee 707\	(104 100)		1222 222
Net loss	(42,991)	(66,787)	(104,186)	(2 E76)	(322,639)
Cash dividends paid	(1.740)	(758)	(0.006)	(2,576) (1,951)	- - 120 121
Other	(1,749)		(9,096)	(1,951)	(13,127)
Balance at end of the year	¥(213,562)	¥(188,891)	¥(121,785)	¥(11,058)	\$(1,602,718)

Consolidated Statements of Cash Flows

For the years ended March 31, 2002, 2001 and 2000

		Millions of Yen		Thousands of U.S. Dollars
	2002	2001	2000	2002
Cash Flows from Operating Activities				
Loss before income taxes and minority interests	¥ 28,506	¥ 73,300	¥ 150,937	\$ 213,935
Depreciation and amortization	73,629	104,886	93,471	552,566
Equity in losses of unconsolidated	0.044	4.440	000	40 500
subsidiaries and affiliates	2,211 15,209	1,149 14,460	900 4,053	16,598 114,143
Provision for retirement benefits, less payments	(4,725)	(10,329)	93,161	(35,461
Provision for allowance for product warranty	(1,564)	(964)	3.528	(11,737
Provision for allowance for bonus	(2,748)	(2,520)	(1,324)	(20,624
Provision for allowance for doubtful assets	1,842	468	(2,754)	13,824
Interest and dividend income	(4,146)	(5,440)	(4,902)	(31,114
Interest expense	21,848	23,522	21,924	163,964
Gain on disposal of property assets	(10,731)	(10,721)	(35,659)	(80,540
Loss on disposal of property assets	8,122	8,360	8,562	60,958
Gain on sales of securities	(5,943) 35,113	(973) (13,902)	(5,498) 28,429	(44,602 263,518
Decrease (Increase) in inventories	56,643	18,200	12,322	425,088
Decrease (Increase) in other current assets	6,787	(12,102)	(8,739)	50,939
Increase (Decrease) in notes and accounts payable	(29,065)	(34,823)	53,496	(218,125
Increase (Decrease) in accrued expenses and taxes	(25,811)	7,797	2,826	(193,708
Increase (Decrease) in deposits received	(15,611)	7,395	(1,419)	(117,162
Increase (Decrease) in other liabilities	(5,208)	32,048	(14,582)	(39,090
Others	(8,717)	(1,469)	(16,281)	(65,421
Cash received for interest and dividends	6,382	4,834	8,386	47,894
Cash paid for interest	(22,337) (7,492)	(23,555) (2,025)	(22,414) (1,607)	(167,637 (56,230)
Net Cash Provided by Operating Activities	55,179	30,995	64,942	414,10
ash Flows from Investing Activities				
Proceeds from sales of securities	(2,450)	(1,955)	(21,654)	(18,393
Payments for purchase of securities	11,738	3,788	16,817	88,094
Payments for property, plant and equipment Payments for leased property, plant and equipment	(30,215) (37,395)	(26,180) (73,105)	(42,340) (68,269)	(226,756 (280,643
Proceeds from sales of property,		47.004	50.010	
plant and equipment	64,271	17,831	58,810	482,334
Payments for long-term loans receivable	(22,919) 3,820	(3,500) 6,014	(5,350) 11,134	(172,000 28,67
Increase (Decrease) in short-term loans receivable Increase (Decrease) in finance receivable of	10,563	9,469	11,217	79,27
overseas subsidiary	14,129	(35,527)	_	106,03
Others	(5,258)	(4,619)	(9,134)	(39,463
Net Cash Provided by (Used in) Investing Activities	6,283	(107,785)	(48,771)	47,153
ash Flows from Financing Activities				
Increase (Decrease) in short-term debt	(11,944)	36,002	(2,094)	(89,639
Proceeds from commercial paper	24,200	135,000	85,000	181,613
Payments of commercial paper	(74,200)	(100,000)	(75,600)	(556,84
Proceeds from long- term debt	76,753	121,110	196,352	576,00
Payments of long-term debt	(92,953) (31,739)	(116,657) (32,500)	(229,058) 30,000	(697,583 (238,19)
Others	(13,647)	9,833	30,000	(102,41)
	(10,017)	0,000	•	(102,11
Net Cash Provided by (Used in) Financing Activities	(123,530)	52,788	4,600	(927,05
ffect of Exchange Rate Changes on Cash and Cash Equivalents	2,649	2,489	(3,948)	19,88
et Increase (Decrease) in Cash and Cash Equivalents	(59,418)	(21,512)	16,822	(445,91
ash and Cash Equivalents at Beginning of the Year	137,363	157,584	131,827	1,030,869
ncrease (Decrease) in Cash and				
Cash Equivalents From the Addition or Exclusion of Consolidated Companies	(5,660)	1,291	8,934	(42,479

Notes to Consolidated Financial Statements

1. Basis of Presenting the Financial Statements

The accompanying consolidated financial statements of Isuzu Motors Limited ("the Company") and its consolidated subsidiaries have been prepared from the consolidated financial statements filed with the Minister of Finance as required by the Securities and Exchange Law of Japan, in accordance with accounting principles and practices generally accepted in Japan, which may differ in some material respects from accounting principles and practices generally accepted in countries and jurisdictions other than Japan.

In addition, the notes to the consolidated financial statements include information which is not required under accounting principles generally accepted in Japan but is presented herein as additional information.

In order to facilitate the comprehension of these consolidated financial statements by readers outside Japan, certain reclassifications have been made to the consolidated financial statements prepared for domestic purposes and the relevant notes and statements of shareholders' equity and statements of cash flows have been added.

The yen amounts are rounded down in millions. Therefore, total or subtotal amounts do not necessarily correspond with the aggregation of such account balances.

U.S. dollar amounts have been translated from Japanese yen for convenience only at the rate of ¥133.25= US\$1, the approximate exchange rate prevailing on the Tokyo Foreign Exchange Market on March 29, 2002. The translations should not be construed as a representation that Japanese yen have been or could be converted into U.S. dollars at that rate. The U.S. dollar amounts are then rounded down in thousands.

Certain reclassifications have been made in the 2001 and 2000 financial statements to conform to the presentation for 2002.

2. Summary of Significant Accounting Policies a) Consolidation

The consolidated financial statements include the accounts of the Company and significant subsidiaries. All significant inter-company balances and transactions have been eliminated in consolidation.

Investments in the main unconsolidated subsidiary and significant affiliated companies (15% to 50% owned) are accounted for by the equity method.

The differences at the time of acquisition between the cost and underlying net equity of investments in consolidated subsidiaries and in unconsolidated subsidiaries and affiliated companies accounted for under the equity method are, as a rule, amortized over periods of five years after appropriate adjustments.

b) Foreign Currency Translation

The financial statements of consolidated foreign subsidiaries are translated into yen in accordance with the Financial Accounting Standard on Foreign Currency Transactions in Japan until the fiscal year 2000.

The Company has adopted the revised Financial Accounting Standard for Foreign Currency Transactions in Japan effective from April 1, 2000.

Based on the change in accounting principle, foreign currency transaction adjustments, which were recorded in "Assets" in the prior fiscal year, are recorded in "Equity" or "Minority Interests" at March 31, 2001.

c) Securities

Marketable securities, investments in securities and investments in unconsolidated subsidiaries and affiliates were principally valued at cost using the moving-average method until the fiscal year 2000.

Marketable securities classified as other securities are carried at fair value with changes in unrealized holding gain or loss, net of the applicable income taxes, included directly in shareholders' equity. Non-marketable securities classified as other securities are carried at cost. Cost of securities sold is determined by the moving-average method from the fiscal year 2002.

The Company adopted a new financial accounting standard for financial instruments in Japan effective from April 1, 2000. The new accounting standard for financial instruments requires that securities be classified into three categories: trading, held-to-maturity, or other securities from the fiscal year 2001, and other securities with a market value are stated at fair value from the fiscal year 2002.

The difference between the acquisition cost and the carrying value of other securities, including unrealized gain and loss, is recognized in "Unrealized holding loss on securities."

Unrealized holding loss on other securities, net of the applicable income taxes, was charged, in the amount of ¥2,213 million (\$16,609 thousand), to shareholders' equity from the fiscal year 2002.

The effect of the adoption of the new standard on the consolidated balance sheets was to decrease investments by ¥2,204 (\$16,545 thousand), to increase deferred tax assets by ¥4 million (\$37 thousand) and to increase minority interests by ¥13 million (\$100 thousand) at March 31, 2002.

d) Inventories

Inventories of the Company are valued at cost using the periodic-average method. Inventories of consolidated subsidiaries are principally valued at cost using the specific-identification method.

e) Property, Plant and Equipment

Property, plant and equipment are stated at cost. Depreciation of property, plant and equipment is principally computed by the straight-line method over the applicable useful lives.

The Company also changed and shortened the estimated useful lives and scrap value of some property, plant and equipment based upon estimates of useful lives from the fiscal year 2001.

f) Software Costs

Software used by the Company and its consolidated subsidiaries is depreciated using the straight-line method, based on the useful lives as determined by the Company and its consolidated subsidiaries (generally 5 years).

g) Leases

Finance lease transactions, except those which meet the conditions that the ownership of the lease assets is substantially transferred to the lessee, are accounted for on a basis similar to ordinary rental transactions.

h) Employees' Retirement Benefits

Employees' retirement benefits covering all employees are provided through an unfunded lump-sum benefit plan and a funded pension plan. Under the plans, eligible employees are entitled, under most circumstances, to severance payments based on compensation at the time of severance and years of service.

Liabilities for employees' retirement benefits are provided at the discounted present value of the benefit obligations, less the fair value of the plan assets, calculated by the projected benefit cost method until the year ended March 31, 2000.

The Company has adopted a new financial accounting standard for retirement benefits in Japan effective from April 1, 2000. In accordance with this standard, accrued employees' retirement benefits at March 31, 2001 have been provided mainly at an amount calculated based on the retirement benefit obligation and the fair value of the pension plan assets as of March 31, 2001, as adjusted for unrecognized actuarial gain or loss. The cumulative effect of this accounting change is recorded in the Consolidated Statements of Operations.

i) Income Taxes

Income taxes are accounted for on an accrual basis.

Deferred tax assets and liabilities are recognized for the future tax consequences attributable to differences between the financial statement carrying amounts of

existing assets and liabilities and their respective tax bases. Deferred tax assets and liabilities are measured using enacted tax rates expected to apply to taxable income in the years in which those temporary differences are expected to be recovered or settled. The effect on deferred tax assets and liabilities of changes in tax rates are recognized in income in the period that includes the enacted date.

j) Net Income per Share

Net income per share is based on the weighted-average number of shares outstanding, less treasury stock, during each year.

k) Appropriation of Retained Earning

Appropriations of retained earnings are recorded in the financial year in which the appropriation is approved by the Board of Directors or shareholders.

I) Cash and Cash Equivalents

For the purpose of the statement of cash flows, the Company considers all highly liquid investments with a maturity of three months or less to be cash equivalents.

Reconciliation of cash and cash equivalents for the statement of cash flows for the year ended March 31, 2002 is as follows:

Millions of Yen	Thousands of U.S. Dollars
¥79,121	\$593,784
(6,836)	(51,309)
¥72,284	\$542,475
	¥79,121

m) Accounting Change

Housing rental income and expenses were recorded in "Other Income (Expenses)" until the fiscal year 2000. However, because of the revision of operations to use rental income property effectively, the Company changed its accounting method for housing rental income and expenses such that they are recognized as "Net sales" and "Cost of sales" from the fiscal year 2001.

ISUZU MOTORS LIMITED ANNUAL REPORT 2002

3. Investments

The fair values of securities as of March 31, 2002 were as follows:

		Millions of Yen		Th	ousands of U.S. Do	ollars
	Acquisition	Carrying	Unrealized	Acquisition	Carrying	Unrealized
	costs	value	gain (loss)	costs	value	gain (loss)
Unrealized gain:						
Stocks	¥ 6,197	¥ 8,827	¥ 2,630	\$ 46,511	\$ 66,251	\$ 19,739
Bonds:						
Corporate bonds	30	30	0	225	230	5
Investment trusts	272	410	137	2,048	3,082	1,034
Total	¥ 6,500	¥ 9,269	¥ 2,768	\$ 48,784	\$ 69,564	\$ 20,779
Unrealized loss:						
Stocks	¥27,797	¥22,921	¥(4,875)	\$208,611	\$172,019	\$(36,591)
Bonds:						
Corporate bonds	10	9	(0)	75	72	(2)
Total	¥27,807	¥22,931	¥(4,876)	\$208,686	\$172,092	\$(36,593)

Proceeds from sales of securities classified as other securities amounted to $\pm 10,938$ million ($\pm 82,090$ thousands) with an aggregate gain on sales of ± 884 million ($\pm 6,634$ thousand) and an aggregate loss on sales of $\pm 1,730$ million ($\pm 12,985$ thousand) for the year ended March 31, 2002.

Non-marketable securities classified as other securities at March 31, 2002 amounted to ¥5,692 million (\$42,721 thousand).

The redemption schedule for bonds with maturity dates at March 31, 2002 was summarized as follows:

	Million	s of Yen
	Due in	Due after
	one year	one through
	or less	five years
Corporate bonds	¥13	¥49
	Thousands o	f U.S. Dollars
	Thousands o	f U.S. Dollars Due after
	Due in	Due after

4. Long-Term Debt

Long-term debt at March 31, 2002 was as follows:

	Millions of Yen			ousands of S. Dollars
2.35% mortgage bonds due 2002	¥	2,000	\$	15,009
2.50% mortgage bonds due 2003		500		3,752
2.50% mortgage bonds due 2003		500		3,752
3.00% mortgage bonds due 2003		500		3,752
2.75% straight bonds due 2002	1	10,000		75,046
2.375% straight bonds due 2003	1	10,000		75,046
2.65% straight bonds due 2004	1	10,000		75,046
3.00% straight bonds due 2003	1	10,000		75,046
3.45% straight bonds due 2005	1	10,000		75,046
2.30% straight bonds due 2002		5,000		37,523
2.43% straight bonds due 2002	1	10,000		75,046
2.10% straight bonds due 2002		5,000		37,523
2.50% straight bonds due 2003		5,000		37,523
3.00% straight bonds due 2004		5,000		37,523
Loans	_27	75,186	2,	065,191
Less: current portion	14	14,908	1,	087,494
	¥21	13,777	\$1,	604,337

The annual maturities of long-term debt at March 31, 2002 are as follows:

	Millions of	Thousands of
	Yen	U.S. Dollars
2003	¥89,637	\$672,699
2004	61,804	463,823
2005	33,312	250,001
Thereafter	29,023	217,812

The assets pledged as collateral for certain loans and other liabilities at March 31, 2002 were as follows:

	Millions of Yen	Thousands of U.S. Dollars
Cash and time deposits	¥ 13,155	\$ 98,729
Notes and accounts receivable	123,038	923,365
Inventories	13,029	97,782
Building and structures	88,884	667,047
Machinery and equipment	79,650	597,752
Land	252,597	1,895,664
Securities	22,533	169,107
Others	3,914	29,377

5. Retirement Benefits Obligation and Pension Plan

(1) Retirement benefits obligation as of March 31, 2002.

Millions of Yen	Thousands of U.S. Dollars
Yen	U.S. Dollars
¥(200,007) \$	s(1,500,991)
71,397	535,814
98,562	739,682
¥ (30,047) §	(225,493)
(31,182)	234,015
1,135	8,521
¥ (30,047) \$	(225,493)
	98,562 ¥ (30,047) \$ (31,182)

(2) Retirement benefit cost for the year ended March 31, 2002.

	Millions of Yen	Thousands of U.S. Dollars
Service cost	¥11,535	\$ 86,570
Interest cost on projected		
benefit obligation	5,522	41,443
Expected return on plan assets	(2,778)	(20,853)
Amortization of actuarial		
net loss (gain)	2,430	18,240
Amortization of prior service cost	(574)	(4,310)
Net periodic pension cost	¥16,135	\$121,091

(3) Actuarial assumptions used to determine costs and obligations for retirement.

	2002
Discount rate	3.0%
Expected rate of return on plan assets	1.5~5.5%
Recognition period of prior service cost	1 year
Amortization period of actuarial net loss (gain)	10 years
Amortization period of net obligation	
arising from accounting changes	1 year

6. Income Taxes

Accrued income taxes in the balance sheets include corporation taxes, inhabitant taxes and enterprise taxes.

Income taxes in the statements of operations include corporation taxes and inhabitant taxes and enterprise taxes.

The significant components of the Company's deferred tax assets and liabilities as of March 31, 2002 were as follows:

	Millions of Yen	Thousands of U.S. Dollars
Deferred tax assets:		
Retirement benefits	¥ 33,806	\$ 253,703
Loss from revaluation of		,
securities and allowance for		
doubtful accounts	39,372	295,478
Accrued expenses	6,237	46,811
Bonus payment reserve	2,422	18,178
Inventory write-down	1,229	9,228
Loss carried forward	51,587	387,151
Unrealized gain	10,329	77,517
Other	29,529	221,608
Valuation allowance	(93,986)	(705,342)
Deferred tax liabilities		
Reserve for deferred income		
tax of fixed assets	(5,808)	(43,591)
Depreciation adjustment of		
foreign subsidiaries	(18,870)	(141,618)
Other	(645)	(4,845)
Total deferred tax assets	¥ 55,202	\$ 414,279
Deferred tax liabilities:		
Reserve for deferred income tax		
of fixed assets	173	1,298
Depreciation adjustment of		
foreign subsidiaries	2,952	22,156
Other	1,436	10,784
Total deferred tax liabilities	¥ 4,562	\$ 34,239

7. Common Stock and Capital Surplus

During the fiscal year ended March 31, 2002, the Company issued no shares of common stock in connection with conversion of convertible bonds.

8. Land Revaluation

In accordance with the Law concerning Revaluation of Land enacted on 31 March, 1999, the land used for business owned by the Company was revalued, and the unrealized gain on the revaluation of land, net of deferred tax, was reported as "Variance of Land Revaluation" within Shareholders' Equity, and the relevant deferred tax was included in Liabilities as "Deferred Tax Liabilities related to Land Revaluation" for the fiscal year ended 31 March, 2002.

In accordance with the Law concerning Revaluation of Land enacted on March 31, 1998, the land used for business owned by some of the Company's non-consolidated subsidiaries and affiliates which were accounted for by the equity method were revalued.

The method of revaluation is as follows: Under article 3-3 of the enforcement ordinance for the law, the land price for the revaluation is determined based on the official notice prices assessed and published by the National Land Agency of Japan, after appropriate adjustments for the shape of land and the timing of the assessment on 31 March, 1999.

9. Contingent Liabilities

Contingent liabilities at March 31, 2002 were as follows:

	Millions of Yen	Thousands of U.S. Dollars
Guarantees of bank loans	¥66,353	\$497,965
Export bills discounted	2,518	18,897
Notes discounted	3,434	25,771
Notes endorsed	1,304	9,786
Accounts and loans receivable		
sold to others	6.579	49.373

10. Lease Transactions

(1) Finance lease transactions, except for those which meet the conditions that the ownership of the leased assets is substantially transferred to the lessee, were as follows:

(a) As a lessee

(i) Amounts equivalent to acquisition costs, accumulated depreciation and net balance as of March 31, 2002 and 2001 concerning the finance lease assets:

	Millions of Yen		Thousands of U.S. Dollars
	2002	2001	2002
Acquisition costs	¥68,291	¥52,825	\$512,507
Accumulated depreciation	33,097	22,304	248,390
Net balance	35,193	30,520	264,117

(ii) Future payment obligations of finance lease expenses as of March 31, 2002 and 2001 are as follows:

	Millions of Yen		Thousands of U.S. Dollars
	2002	2001	2002
Portion due within one year	¥11,299	¥ 8,850	\$ 84,797
Thereafter	27,231	22,907	204,362
Lease expense paid	13,572	10,139	101,856

Amounts equivalent to interest expenses are calculated by the interest method based on an excess of the aggregate sum of lease payments over amounts equivalent to acquisition costs.

(b) As a lessor

Information of lease transaction as lessor is omitted since IFCO Inc., which was the only consolidated subsidiary performing leasing business, was excluded from the consolidated financial statements in fiscal 2002 due to the sale of IFCO.

(2) Operating leases were as follows

(a) As a lessee

Future payment obligations of operating lease expenses as of March 31, 2002 and 2001 are as follows:

	Millions	Thousands of U.S. Dollars	
	2002	2001	2002
Portion due within one year	¥1,291	¥1,381	\$ 9,691
Thereafter	5,193	6,462	38,971

ISUZU MOTORS LIMITED ANNUAL REPORT 2002

(b) As a lessor

Future income from operating lease commitments as of March 31, 2002 and 2001 was as follows:

	Millior	Thousands of U.S. Dollars	
	2002	2001	2002
Portion due within one year	¥42	¥1,766	\$318
Thereafter	82	641	621

11. Segment Information

(1) The business segment information for the Company and its consolidated subsidiaries for the years ended March 31, 2002 and 2001 were as follows:

	Automotive	Finance	Miscellaneous	Total	Eliminations	Consolidated
Year ended March 31, 2002			Millio	ns of Yen		
Sales to third parties	¥1,518,134	¥59,886	¥19,680	¥1,597,701	¥ –	¥1,597,701
Inter-area sales and						
transfers	21,921	3,281	4,079	29,282	(29,282)	
Total sales	1,540,056	63,168	23,759	1,626,984	(29,282)	1,597,701
Operating expenses	1,532,899	57,070	22,159	1,612,129	(29,562)	1,582,567
Operating income	7,156	6,097	1,600	14,854	279	15,134
Total assets	1,217,810	73,364	36,785	1,327,960	(3,815)	1,324,144
Depreciation expenses	43,788	29,462	316	73,567	-	73,567
Capital expenditure	29,324	37,326	11	66,662	(34)	66,628
			T	(110.0.11		
Calanda dhind na mira	#44 202 420	0440 400		of U.S. Dollars		#44 000 0F4
Sales to third parties	\$11,393,130	\$449,432	\$147,692	\$11,990,254	\$ -	\$11,990,254
Inter-area sales and	164 F16	24 625	20.615	210.756	(210.756)	
transfers	164,516	24,625	30,615	219,756	(219,756)	
Total sales	11,557,646	474,057	178,308	12,210,011	(219,756)	11,990,254
Operating expenses	11,503,939	428,294	166,296	12,098,530	(221,855)	11,876,675
Operating income	53,706	45,762	12,011	111,480	2,098	113,579
Total assets	9,139,288	550,574	276,065	9,965,928	(28,632)	9,937,296
Depreciation expenses	328,620	221,109	2,373	552,102	-	552,102
Capital expenditure	220,074	280,123	85	500,283	(259)	500,023
	Automotive	Finance	Miscellaneous	Total	Eliminations	Consolidated
Year ended March 31, 2001	Automotive	rinance		ons of Yen	Eliminations	Consolidated
Sales to third parties	¥1,461,174	¥ 97,038	¥10,986	¥1,569,199	¥ –	¥1,569,199
Inter-area sales and	,, ., .	. 0.,000		,000,.00		,000,000
transfers	44,839	5,828	10,118	60,785	(60,785)	_
Total sales	1,506,013	102,866	21,104	1,629,985	(60,785)	1,569,199
Operating expenses	1,535,912	100,688	20,279	1,656,880	(60,364)	1,596,515
Operating income (loss)	(29,899)	2,177	825	(26,895)	(420)	(27,316)
Total assets	1,441,505	423,052	60,959	1,925,517	(34,024)	1,891,492
Depreciation expenses	47,544	56,553	650	104,748	- (46)	104,748
Capital expenditure	24,390	74,603	60	99,054	(10)	99,044

ISUZU MOTORS LIMITED ANNUAL REPORT 2002

(2) The geographical segment information for the Company and its consolidated subsidiaries for the years ended March 31, 2002 and 2001 were as follows:

	Japan	North America	Other	Total	Eliminations	Consolidated
Year ended March 31, 2002			Millio	ons of Yen		
Sales to third parties	¥ 830,639	¥658,713	¥108,349	¥1,597,701	¥ –	¥1,597,701
Inter-area sales and						
transfers	162,421	33,927	6,293	202,642	(202,642)	
Total sales	993,060	692,640	114,642	1,800,343	(202,642)	1,597,701
Operating expenses	979,052	699,769	111,165	1,789,987	(207,420)	1,582,567
Operating income (loss)	14,008	(7,129)	3,477	10,356	4,777	15,134
Total assets	1,015,159	259,600	86,194	1,360,954	(36,809)	1,324,144
			-	(110.5.11		
				s of U.S. Dollars		
Sales to third parties	\$6,233,688	\$4,943,437	\$813,128	\$11,990,254	\$ -	\$11,990,254
Inter-area sales and						
transfers	1,218,925	254,612	47,230	1,520,768	(1,520,768)	
Total sales	7,452,614	5,198,050	860,358	13,511,022	(1,520,768)	11,990,254
Operating expenses	7,347,486	5,251,553	834,259	13,433,299	(1,556,623)	11,876,675
Operating income (loss)	105,127	(53,503)	26,098	77,723	35,855	113,579
Total assets	7,618,460	1,948,223	646,859	10,213,543	(276,246)	9,937,296
	Japan	North America	Other	Total	Eliminations	Consolidated
Year ended March 31, 2001			Millio	ons of Yen		
Sales to third parties	¥ 884,010	¥588,212	¥ 96,976	¥1,569,199	¥ –	¥1,569,199
Inter-area sales and						
transfers	201,978	32,171	8,548	242,698	(242,698)	
Total sales	1,085,988	620,384	105,525	1,811,898	(242,698)	1,569,199
Operating expenses	1,093,903	636,649	106,615	1,837,168	(240,652)	1,596,515
Operating (loss)	(7,914)	(16,265)	(1,090)	(25,270)	(2,046)	(27,316)
Total assets	1,565,103	293,550	83,639	1,942,293	(50,801)	1,891,492

(3) Overseas sales, which include export sales of the Company and its domestic consolidated subsidiaries and sales (other than export to Japan) of the foreign consolidated subsidiaries, were as follows:

	North America	Asian	Other	Total
Year ended March 31, 2002	Millions of Yen			
Overseas sales	¥705,314	¥127,503	¥260,976	¥1,093,794
Consolidated net sales	_	-	-	1,597,701
Overseas sales per consolidated net sales	44.10%	8.00%	16.30%	68.50%
		Thousands of	U.S. Dollars	
Overseas sales	\$5,293,167	\$956,874	\$1,958,544	\$ 8,208,586
Consolidated net sales	-	-	-	11,990,254
Overseas sales per consolidated net sales	44.10%	8.00%	16.30%	68.50%
	North America	Asian	Other	Total
Year ended March 31, 2001		Millions	of Yen	
Overseas sales	¥611,261	¥122,201	¥248,559	¥ 982,022
Consolidated net sales	-	-	-	1,569,199
Overseas sales per consolidated net sales	39.0%	7.80%	15.80%	62.60%

Report of Certified Public Accountants

Shin Nihon & Co.

To the Board of Directors Isuzu Motors Limited

We have examined the consolidated balance sheets of Isuzu Motors Limited and its consolidated subsidiaries as of March 31, 2002, 2001 and 2000, and the related consolidated statements of operations, stockholders' equity and cash flows for each of the three years in the period ended March 31, 2002. Our examinations were made in accordance with auditing standards, procedures and practices generally accepted in Japan and, accordingly, included such tests of the accounting records and such other auditing procedures as we considered necessary in the circumstances.

In our opinion, the consolidated financial statements referred to above present fairly the consolidated financial position of Isuzu Motors Limited and its consolidated subsidiaries as of March 31, 2002, 2001 and 2000, and the results of its operations and cash flows for each of the three years in the period ended March 31, 2002, in conformity with accounting principles generally accepted in Japan applied on a consistent basis, except for the change in 2001 and 2000, with which we concur, in the method of accounting for house rent as described in Note 2 to the consolidated financial statement.

As described in Note 2 to the consolidated financial statements, Isuzu Motors Limited. and consolidated subsidiaries have adopted new accounting methods for valuation of available-for-sale securities based on accounting standards for financial instruments in the preparation of their consolidated financial statements for the year ended March 31, 2002.

The United States dollar amounts shown in the accompanying consolidated financial statements have been translated solely for convenience. We have reviewed this translation and, in our opinion, the consolidated financial statements expressed in yen have been translated into dollars on the basis described in Note 1.

Shin Nikon & Co.

Tokyo, Japan June 27, 2002

See note 1 to the consolidated financial statements which explains the basis of preparing the consolidated financial statements of Isuzu Motors Limited under Japanese accounting principles and practices.

CORPORATE DIRECTORY

OVERSEAS OFFICES

China

Beijing Fortune Building, Room 1505 5 Dong San Huan Bei-Lu, Chao Yang District Beijing 100004, People's Republic of China Tel: 86-10-6590-8957

Pakistan

c/o Ghandhara Industries Ltd. Hub Chowki Road S.I.T.E. Karachi-75730, Pakistan Tel: 92-21-256-3139

Belgium

Sphere Business Park, Doornveld 1 B-Bus 3/4 1731 Zellik, Belgium Tel: 32-2-463-0990

PRINCIPAL DOMESTIC SUBSIDIARIES **AND AFFILIATES**

Kanagawa Isuzu Motors Co., Ltd. Isuzu Motors Kinki Co., Ltd. Isuzu Bus Manufacturing Ltd. Isuzu Estate Co., Ltd. Isuzu LINEX Corporation Tokyo Isuzu Motors Ltd. IFCO Inc.

Automotive Foundry Co., Ltd. Jidosha Buhin Kogyo Co., Ltd. **TDF Corporation**

PRINCIPAL OVERSEAS SUBSIDIARIES **AND AFFILIATES**

Isuzu Motors Asia Ltd.

Address: 9 Temasek Boulevard #22-03, Suntec City Tower II Singapore 038989 Tel: 65-6339-9301

Isuzu (China) Holding Co., Ltd. Address: Beijing Fortune Building, Room 1510 5 Dong San Huang Bei-Lu, Chao Yang District Beijing 100004, People's Republic of China Tel: 86-10-6590-8951

Qingling Motors Co., Ltd.

Address: 1 Xiexing Road Zhongliangshan, Jiulongpo District Chongqing, People's Republic of China Tel: 86-23-6526-4125

Jiangling-Isuzu Motors Co., Ltd.

Address: 509 Ying Bin North Road, Nanchang Jiangxi, People's Republic of China Tel: 86-791-523-2888

Guangzhou Isuzu Bus Co., Ltd.

Address: Shang Yuan Gang Yan Ling, Guangzhou, People's Republic of China Tel: 86-20-8763-2240

Isuzu (Shanghai) Tradetech Co., Ltd.

Address: Waigaoqiao Building, Room 1407 Jilong Road, Waigaoqiao Free Trade Zone Shanghai 200131, People's Republic of China Tel: 86-10-5869-6111

Beijing Beiling Special Automobile Co., Ltd.

Address: 10 Siqiqing Nan Wu Cunjia, Haidian District Beijing, People's Republic of China Tel: 86-10-8843-7224

Isuzu Philippines Corporation Address: 114 Technology Avenue Laguna Technopark Phase II Biñan Laguna 4024, Philippines Tel: 63-2-842-0241

Isuzu Autoparts Manufacturing Corporation

Address: 114 North Main Avenue Phase III Special Economic Zone, Laguna Technopark Biñan, Laguna 4024, Philippines Tel: 63-49-541-1458

Isuzu Vietnam Co., Ltd.

Address: 100 Quang Trung Street Ward 11, Go Vap District Ho Chi Minh City, S.R. Vietnam Tel: 84-8-8959200

P.T. Mesin Isuzu Indonesia

Address: JL. Kaliabang No. 1, Pondok Ungu Kelurahan Medan SatriaKec. Bekasi Barat Bekasi, West Java, Indonesia Tel: 62-21-8871901

P.T. Pantja Motor

Address: JL. Gaya Motor III No. 5, Sunter II Jakarta 10033, Indonesia Tel: 62-21-6501000

P.T. Astra Isuzu Casting Company Address: JL. Tol Jakarta-Cikampek Km 47

Kawasan Kiic Lot 6-9, Karawang, Indonesia Tel: 62-21-8904590

Isuzu Motors Co., (Thailand) Ltd.

Address: 38 Poochaosamingprai Road Samrong-Tai, Phrapradaeng Samutprakan 10130, Thailand Tel: 66-2-394-2541

Tri Petch Isuzu Sales Co., Ltd.

Address: 1088 Vibhavadi Rangsit Road Ladyao, Chatuchak, Bangkok 10900, Thailand Tel: 66-2-966-2111~20

Isuzu Engine Manufacturing Co., (Thailand) Ltd.

Address: Lat Krabang Industrial Estate Address: Lat Nabang Industrial Estate 122 Moo 4, Chalongkrung Road, Lamplatew, Lat Krabang Bangkok 10520, Thailand Tel: 66-2-326-0916-9

Isuzu Technical Center of Asia Co., Ltd.

Address: 6th Floor, Isuzu Building, 38 Kor., Moo 9, Poochaosamingprai Road, Samrong-Tai Phrapradaeng Samutprakan 10130, Thailand Tel: 66-2-394-2541

Thai International Die Making Co., Ltd.

Address: 331-332 Bangpoo Industrial Estate Sukumvit Road, Amphur Muang Samuthprakan, 10280, Thailand Tel: 66-2-324-0511

IT Forging (Thailand) Co., Ltd.

Address: Siam Eastern Industrial Park 60/7 Moo 3T. Mabyangporn, A. Pluakdaeng Rayong 21140, Thailand Tel: 66-38-891-380

Isuzu (Thailand) Co., Ltd.

Address: 6th Floor, Isuzu Building, 38 Kor., Moo 9, Poochaosamingprai Road, Samrong-Tai Prapradaeng Samutprakarn 10130, Thailand Tel: 66-2-755-9340-4

Isuzu Operations (Thailand) Co., Ltd.

Address: 1088 Vibhavadi Rangsit Road, Ladyao Chatuchak, Bangkok 10900, Thailand Tel: 66-2-966-2726

Malaysian Truck and Bus Sdn. Bhd.

Address: Kawasan Perindustrian Peramu Jaya, P.O. Box 3, 26607 Pekan Pahang, Darul Makmur, Malaysia Tel: 60-9-426-0340

Anadolu Isuzu Otomotiv Sanayi Ve Ticaret

Address: Yedi Pinarlar Mevkii Sekerpinar Koyu Gebze, Kocaeli, Turkey Tel: 90-262-658-8433

Isuzu Motors Europe Ltd.

Address: Suite 24, The Courtyards Croxley Business Park, Hatters Lane, Watford Hertfordshire WD1 8YH, U.K. Tel: 44-1923-231-580~2

Isuzu Truck (UK) Ltd.

Address: Thundridge Business Park, Thundridge near Ware Hertfordshire SG12 0SS, U.K. Tel: 44-1920-463962

Isuzu Motors Germany GmbH

Address: Weiherfeld 2 D-65462, Ginsheim-Gustavsburg, Germany Tel: 49-6134-558-0

Isuzu Motors Polska Sp. zo. o.

Address: Ul. Towarowa 50 43-100 Tychy, The Republic of Poland Tel: 48-32-218-9600

General Motors Egypt S.A.E.

Address: Abu-El Feda Building 3 Abu El Feda Street, Zamalek, Cairo, Egypt Tel: 20-2-340-4004

American Isuzu Motors Inc.

Address: 13340 183rd Street Cerritos, California 90702-6007, U.S.A. Tel: 1-562-229-5000

Isuzu Motors America, Inc.

Address: 46401 Commerce Center Drive Plymouth Township, Michigan 48170, U.S.A. Tel: 1-734-455-7595

Subaru-Isuzu Automotive Inc.

Address: 5500 State Road, 38 East Lafayette, Indiana 47903, U.S.A. Tel: 1-765-449-1111

DMAX, Ltd.

Address: 3100 Dryden Road Moraine, Ohio 45439, U.S.A. Tel: 1-937-455-2215

General Motors Isuzu Commercial Truck, LLC

Address: 13340 183rd Street, Cerritos, California 90702-6007, U.S.A. Tel: 1-562-229-5000

Isuzu-General Motors Australia Ltd.

Address: 858 Lorimer Street Port Melbourne, Victoria 3207, Australia Tel: 61-3-9644-6666

International Auto Co., Ltd.

Address: 363, Sung Chiang Road Taipei, Taiwan, R.O.C. Tel: 886-2-2503-7221

Taiwan Isuzu Motors Co., Ltd.

Address: 2-2 Lane 310, Sec. 2, Sha-Tien Road Ta Tu, Taichung Hsien, Taiwan, R.O.C. Tel: 886-42-699-7600

CORPORATE DATA

Isuzu Motors Limited

Date of Establishment

April 9, 1937

Head Office

26-1, Minami-oi 6-chome, Shinagawa-ku, Tokyo 140-8722, Japan

Tel: 03-5471-1141 Facsimile: 03-5471-1043

Common Stock

Shares authorized: 3,000,000,000 Shares issued: 1,277,453,911

Transfer Agent

UFJ Trust Bank Ltd.

10-11, Higashisuna 7-chome, Koto-ku, Tokyo 137-8081, Japan

Number of Shareholders

62,517

Major Shareholders (% of total)

General Motors Corporation	(48.45)
The Dai-Ichi Kangyo Bank, Ltd.	(2.31)
The Industrial Bank of Japan	(1.66)
Asahi Life Mutual Insurance Company	(1.57)
ITOCHU Corporation	(1.49)
Japan Trustee Services Bank, Ltd.	(1.20)
The Tokio Marine and Fire Insurance Co., Ltd.	(1.04)
Dai-Ichi Mutual Life Insurance Company	(1.01)
Isuzu Motors Employees' Shareholding Association	(0.94)

Plants and Other Facilities

Kawasaki Plant Heavy-duty trucks and buses,

engines and parts

Tochigi Plant Engines and parts

Fujisawa Plant Medium- and light-duty trucks,

engines, components and parts

Hokkaido Plant Engines Hokkaido Proving Ground Testing

(As of March 31, 2002)

ISUZU MOTORS LIMITED

26-1, Minami-oi 6-chome, Shinagawa-ku, Tokyo 140-8722, Japan Tel: 03-5471-1141 Facsimile: 03-5471-1043 http://www.isuzu.co.jp